



# **Plain Climber Wall Panel**

BS EN 1176 - Designed to British & European Standards

#### **MATERIALS**

Panel - High Density Polyethylene (HDPE)

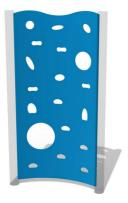
#### **SUPPLY METHOD**

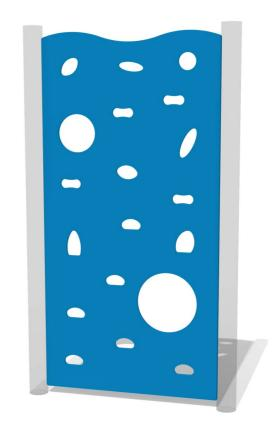
Panel - Singular panel

#### **FEATURES:**

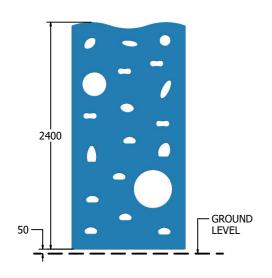


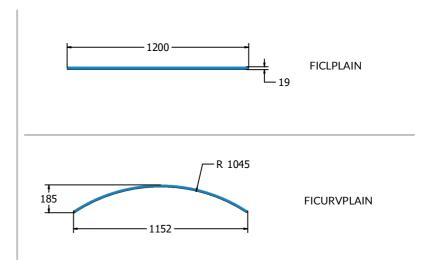
**CLIMB** - Hand and feet holes for movability





## **DIMENSIONS**





### **TECHNICAL**

Age Range: 2+ Years

(FICLPLAIN) Panel 2400 x 1200 x 19mm **Largest Part:** 

**Total Weight:** (FICLPLAIN) 46kg Approx. Age Range:

(FICURVPLAIN) Panel 2400 x 1152x 185mm Largest Part: **Total Weight:** 

(FICURVPLAIN) 46kg Approx.

Surfacing: 2.2m from the extents of the equipment with a free height of fall of 2450mm

IMPORTANT: you must specify the colour option you require at the time of order if it is different from the colour listed/shown above, requirements are subject to availability at the time of order